

# 22-23 Climate Survey for Parents/Guardians

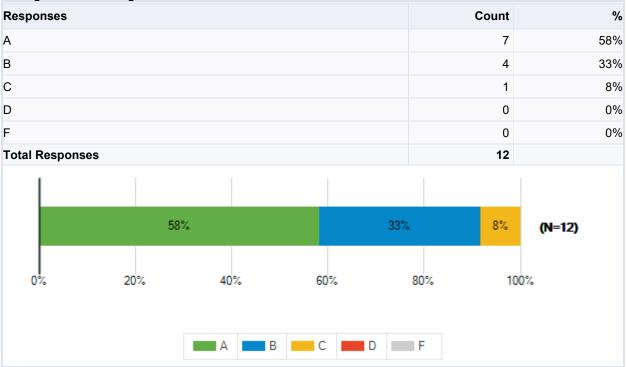
Survey Results

**Beasley Elementary** 

Lamar Consolidated ISD February 1 - 22, 2023



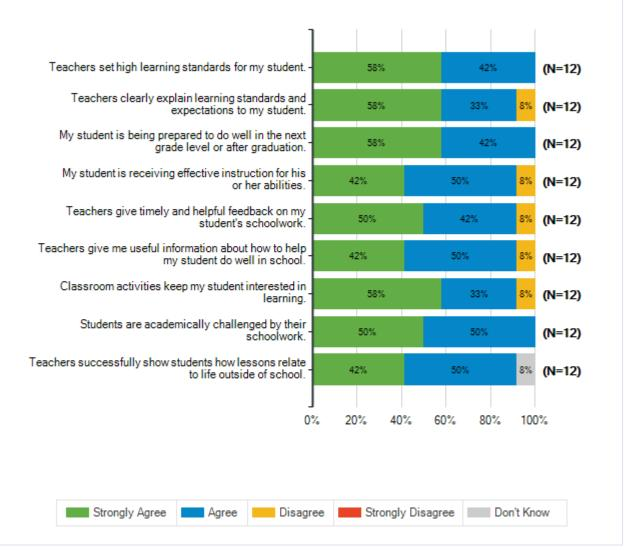
Students receive grades of A, B, C, D or F to report the quality of their work. What grade would you give the overall quality of the education at your student's school? On this scale, A represents outstanding, C is average and F is failing.



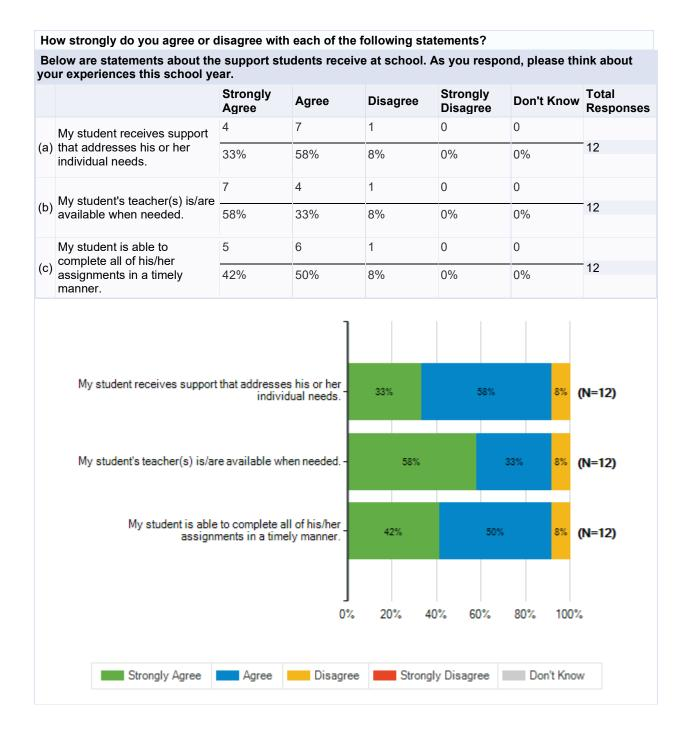
### How strongly do you agree or disagree with each of the following statements?

Below are statements about the quality of education your student receives at this school. As you respond, please think about your experiences this school year.

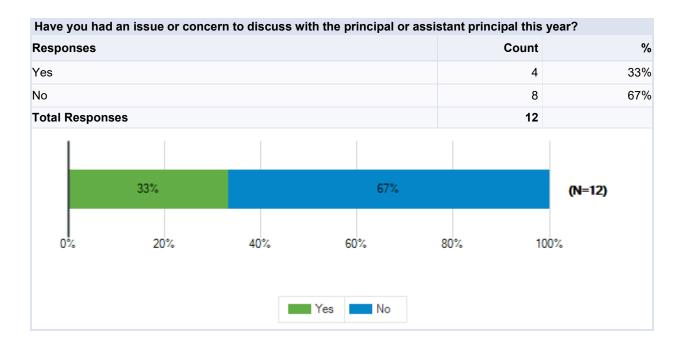
		Strongly Agree	Agree	Disagree	Strongly Disagree	Don't Know	Total Responses
	Teachers set high learning	7	5	0	0	0	
(a)	standards for my student.	58%	42%	0%	0%	0%	12
	Teachers clearly explain	7	4	1	0	0	
(b)	learning standards and expectations to my student.	58%	33%	8%	0%	0%	12
	My student is being prepared	7	5	0	0	0	
(c)	to do well in the next grade level or after graduation.	58%	42%	0%	0%	0%	12
	My student is receiving	5	6	1	0	0	
(d)	effective instruction for his or her abilities.	42%	50%	8%	0%	0%	12
	Teachers give timely and	6	5	1	0	0	
(e)	helpful feedback on my student's schoolwork.	50%	42%	8%	0%	0%	12
	Teachers give me useful	5	6	1	0	0	
(f)	information about how to help my student do well in school.	42%	50%	8%	0%	0%	12
	Classroom activities keep my	7	4	1	0	0	
(g)	student interested in learning.	58%	33%	8%	0%	0%	12
	Students are academically	6	6	0	0	0	
(h)	challenged by their schoolwork.	50%	50%	0%	0%	0%	12
	Teachers successfully show	5	6	0	0	1	
(i)	students how lessons relate to life outside of school.	42%	50%	0%	0%	8%	12



		Strongly Agree	Agree	Disagree	Strongly Disagree	Don't Know	Total Responses
	There is a teacher, counselor, or other staff member to	6	5	1	0	0	
	whom my student can go to for help with a school problem.	50%	42%	8%	0%	0%	12
	There is a teacher, counselor, or other staff member to	6	5	1	0	0	
	whom my student can go to for help with a personal problem.	50%	42%	8%	0%	0%	12
	Students receive the support they need to prepare for the	6	5	0	0	1	
c)	next grade level/life after high school.	50%	42%	0%	0%	8%	12
	This school offers students a	3	6	1	1	1	
d)	variety of extracurricular activities.	25%	50%	8%	8%	8%	12
	There is a teacher, counse to whom my student can go	to for help wi	th a school - problem.	50%	42	% <mark>8%</mark> (	N=12)
	There is a teacher, counse to whom my student can go to		aff member	50%	42	% 8% (	N=12)
			· ·				
	Students receive the suppor the next grade le	t they need to evel/life after h	prepare for igh school.	50%	42	% <mark>8% (</mark>	N=12)
	This school o	ffers students extracurricula		25%	50%	<mark>8% 8%</mark> 8% (	N=12)
			0%	20% 4	40% 60%	80% 100%	,



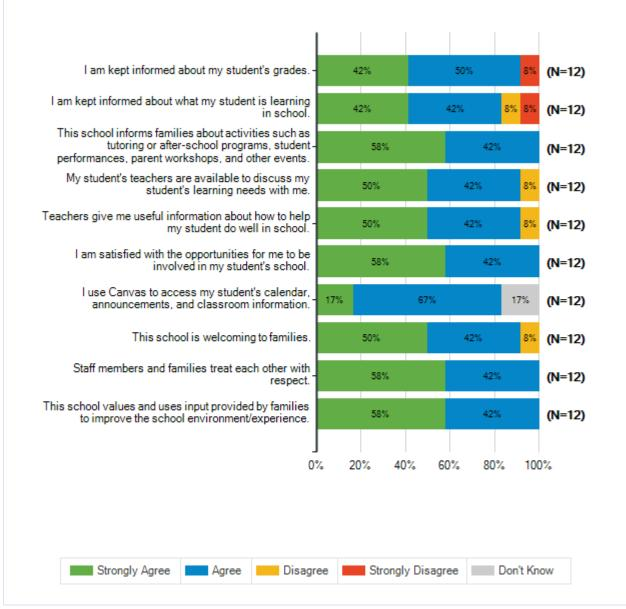
		Strongly Agree	Agree	Disagree	Strongly Disagree	Don't Know	Total Responses
	The principal and assistant	6	5	1	0	0	
a)	principal(s) make decisions that are in the best interests of all students.	50%	42%	8%	0%	0%	12
	The principal and assistant principal(s) clearly	6	5	1	0	0	
b)	communicate the school's goals for the upcoming school year.	50%	42%	8%	0%	0%	12
	The principal and assistant principal(s) are visible on	7	5	0	0	0	
c)	campus throughout the school day.	58%	42%	0%	0%	0%	12
	The principal and assistant	7	5	0	0 0		
d)	principal(s) are visible at school events.	58%	42%	0%	0%	0%	12
	The principal and as decisions that are	in the best in	terests of all - students.	50%	43	2% 8% (	N=12)
	The principal and ass	istant princip	students. al(s) clearly				( <b>1</b> -12)
	communicate the school		school year.	50%		2% 8% (	N=12)
	The principal and assista on campus th	nt principal(s roughout the	s) are visible school day.	58%		42% (	N=12)
	The principal and assista		s) are visible hool events.	58%		42% (	N=12)
			0%	20% 4	10% 60%	0.0% 10.0%	
			117-	<u> </u>	NU/A DU/A	80% 100%	



	bsp ıen you have had an issue o	r concern to	o discuss wit	h a school a	dministrator			
		Strongly Agree	Agree	Disagree	Strongly Disagree	Don't Know	Total Responses	
	ha an sha waa ayalishia ta	1	2	1	0	0		
a)	he or she was available to talk to you.	25%	50%	25%	0%	0%	4	
	he or she was courteous	2	1	1	0	0		
b)	and listened to your concerns.	50%	25%	25%	0%	0%	-4	
	he or she responded to	2	1	1	0	0		
c)	your concerns in a professional manner.			25%	0%	0%	4	
	he or she resolved your	1	2	1	0	0		
d)	concerns.	25%	50%	25%	0%	0%	4	
	не от эте и		o tanc to you.	2076	0078	2378	(11-4)	
	he or she wa	as available to	o talk to you	25%	50%	25%	(N=4)	
	he or she was court	teous and list	ened to your _ concerns.	50%	25%	25%	(N=4)	
	he see he see see							
	he or she respon	professio	onderns in a onal manner.	50%	25%	25%	(N=4)	
	he or sh	e resolved yo	ur concerns	25%	50%	25%	(N=4)	
			] 0%	20%	40% 60%	80% 100%	6	

How strongly do you agree or disagree with each of the following statements?

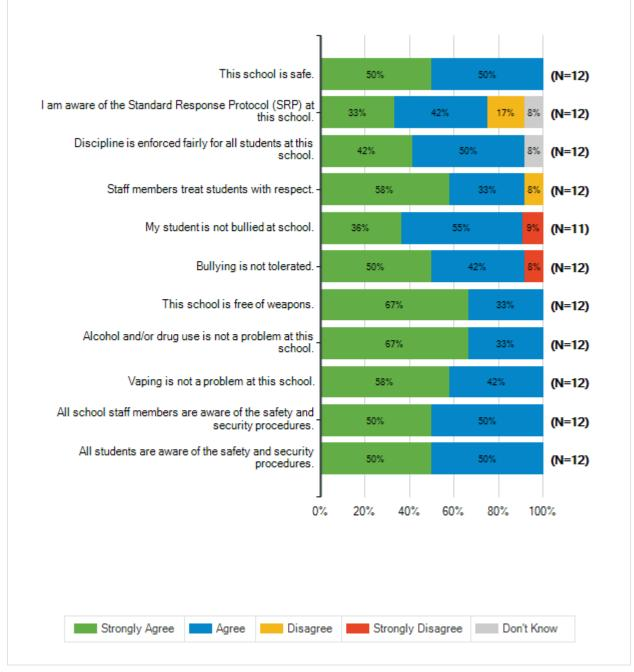
		Strongly Agree	Agree	Disagree	Strongly Disagree	Don't Know	Total Responses
	I am kant informed about my	5	6	0	1	0	
a)	I am kept informed about my student's grades.	42%	50%	0%	8%	0%	12
	I am kept informed about	5	5	1	1	0	
b)	what my student is learning in school.	42%	42%	8%	8%	0%	12
	This school informs families about activities such as	7	5	0	0	0	
c)	tutoring or after-school programs, student performances, parent workshops, and other events	58%	42%	0%	0%	0%	12
	My student's teachers are available to discuss my student's learning needs with me.	6	5	1	0	0	
d)		50%	42%	8%	0%	0%	12
	Teachers give me useful	6	5	1	0	0	
e)	information about how to help my student do well in school.	50%	42%	8%	0%	0%	12
	I am satisfied with the	7	5	0	0	0	
(f)	opportunities for me to be involved in my student's school.	58%	42%	0%	0%	0%	12
	I use Canvas to access my student's calendar,	2	8	0	0	2	
g)	announcements, and classroom information.	17%	67%	0%	0%	17%	12
	This school is welcoming to	6	5	1	0	0	
h)	families.	50%	42%	8%	0%	0%	12
	Staff members and families	7	5	0	0	0	
(i)	treat each other with respect.	58%	42%	0%	0%	0%	12
	This school values and uses input provided by families to	7	5	0	0	0	
(j)	improve the school environment/experience.	58%	42%	0%	0%	0%	12



How strongly do you agree or disagree with each of the following statements?

Below are statements related to safety and behavior. As you respond, please think about your experiences this school year.

		Strongly Agree	Agree	Disagree	Strongly Disagree	Don't Know	Total Responses
		6	6	0	0	0	_
(a)	This school is safe.	50%	50%	0%	0%	0%	12
	I am aware of the Standard	4	5	2	0	1	
(b)	Response Protocol (SRP) at this school.	33%	42%	17%	0%	8%	12
		5	6	0	0	1	
(c)	Discipline is enforced fairly for all students at this school.	42%	50%	0%	0%	8%	12
	Staff members treat students	7	4	1	0	0	
(d)	with respect.	58%	33%	8%	0%	0%	12
	N	4	6	0	1	0	
e)	My student is not bullied at school.	36%	55%	0%	9%	0%	11
		6	5	0	1	0	
(f)	Bullying is not tolerated.	50%	42%	0%	8%	0%	12
	This school is free of	8	4	0	0	0	
(g)	weapons.	67%	33%	0%	0%	0%	12
	Alcohol and/or drug use is not	8	4	0	0	0	
(h)	a problem at this school.	67%	33%	0%	0%	0%	12
	Vaping is not a problem at	7	5	0	0	0	
(i)	this school.	58%	42%	0%	0%	0%	12
	All school staff members are	6	6	0	0	0	
(j)	aware of the safety and security procedures.	50%	50%	0%	0%	0%	12
	All students are aware of the	6	6	0	0	0	
(k)	safety and security procedures.	50%	50%	0%	0%	0%	12



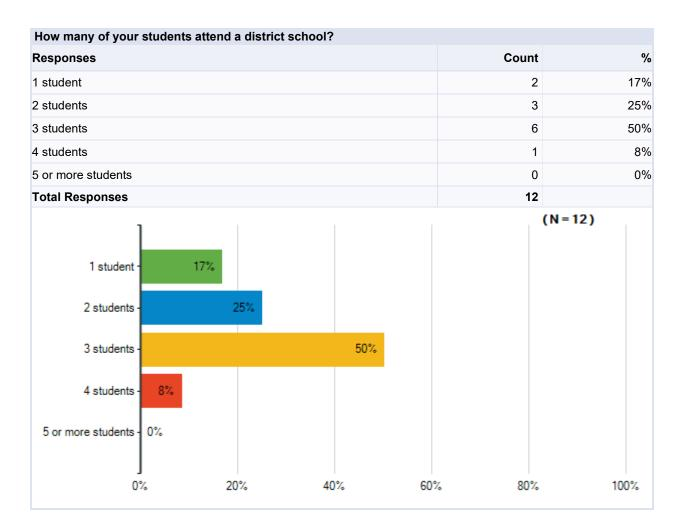
		Strongly Agree	Agree	Disagree	Strongly Disagree	Don't Know	Total Responses
		8	4	0	0	0	
a)	My student's school is clean.	67%	33%	0%	0%	0%	12
	My student has the resources	7	5	0	0	0	
b)	My student has the resources needed for classes.	58%	42%	0%	0%	0%	12
My student's school is well- maintained, with working air		7	5	0	0	0	
c)	conditioning and heat, adequate lighting, and well- kept grounds.	58%	42%	0%	0%	0%	12
	My	student's sch	ool is clean	67	%	33% (	N=12)
	My student has the resou	irces needed	for classes	58%		42% (	N=12)
	My student's school is well- air conditioning and he	at, adequate		58%		42% (	N=12)
			Γ				
			L %0	20%	40% 60%	80% 100%	

Culture and ClimateThinking about Beasley Elementary , how strongly do you agree or disagree with each of the following statements?

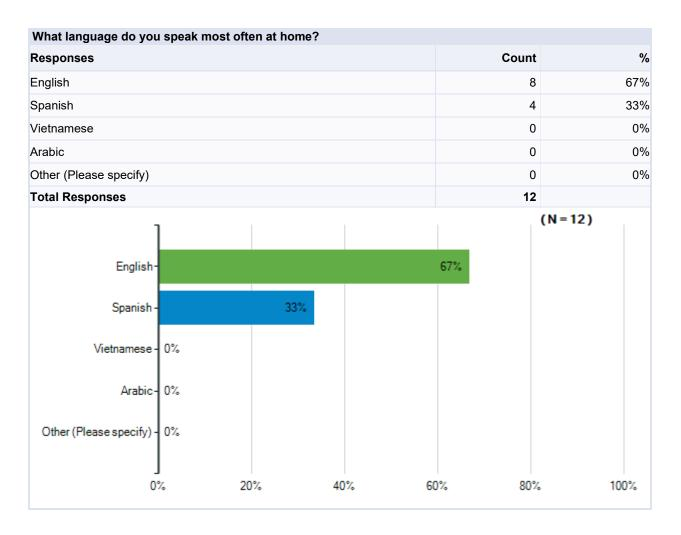
Culture and ClimateThinking about Beasley Elementary , how strongly do you agree or disagree with each of the following statements?

		Strongly Agree	Agree	Disagree	Strongly Disagree	Don't Know	Total Responses
	School leaders and staff at my student's school are	6	5	0	1	0	
(a)	welcoming to families of all cultures.	50%	42%	0%	8%	0%	12
	School leaders and staff at my student's school are	6	5	1	0	0	
(b)	welcoming to families of all economic backgrounds.	50%	42%	8%	0%	0%	12
	School leaders and staff at my student's school are	6	5	1	0	0	
(c)	welcoming to families of all races/ethnicities.	50%	42%	8%	0%	0%	12
	School leaders and staff at my student's school are	6	5	1	0	0	
(d)	welcoming to families of all religions.	50%	42%	8%	0%	0%	12
	School leaders and staff at my student's school are	6	5	1	0	0	
(e)	welcoming to families who speak languages other than English.	50%	42%	8%	0%	0%	12
	School leaders and staff a welcoming	t my student's to families of a	school are _ Il cultures.	50%	429	% <mark>8%</mark> (	N=12)
	School leaders and staff a welcoming	t my student's to families of a	school are _ Il cultures.	50%	429	% <mark>8%</mark> (	N=12)
	School leaders and staff a welcoming to families of al			50%	42*	% <mark>8%</mark> (	N=12)
	School leaders and staff a welcoming to famili	t my student's es of all races/e	school are sthnicities.	50%	429	% <mark>8%</mark> (	N=12)
	School leaders and staff a welcoming	t my student's to families of al	school are I religions.	50%	429	% <mark>8%</mark> (	N=12)
	School leaders and staff a welcoming to families who sp	t my student's : eak languages	school are other than - English.	50%	42*	% <mark>8%</mark> (	N=12)
			] 0%	20% 4	0% 60%	80% 100%	
	Strongly Agree	Agree	Disagree	Strong	ly Disagree	Don't Know	1

Responses	Count	%
Pre-Kindergarten	1	8%
Kindergarten	2	17%
Grade 1	2	17%
Grade 2	2	17%
Grade 3	2	17%
Grade 4	1	8%
Grade 5	2	17%
Grade 6	0	0%
Grade 7	0	0%
Grade 8	0	0%
Grade 9	0	0%
Grade 10	0	0%
Grade 11	0	0%
Grade 12	0	0%
Total Responses	12	
		N=12)
Pre-Kindergarten - 8% Kindergarten - 17% Grade 1 - 17% Grade 2 - 17% Grade 3 - 17% Grade 4 - 8% Grade 5 - 17% Grade 5 - 17% Grade 6 - 0% Grade 7 - 0% Grade 8 - 0% Grade 9 - 0% Grade 10 - 0% Grade 11 - 0%		
Grade 12 - 0%		
0% 20%	% 60% 80%	100%



 Does your student receive any of	f the following services at t	his scho	210		
Joes your student receive any of	the following services at		Yes	No	Total Response
			2	10	
a) Special Education			17%	83%	12
			2	9	
b) English Language Learner			18%	82%	11
			2	9	
c) Gifted Education			18%	82%	11
			0	11	
d) Disability Accommodations (504	Plan)		0%	100%	11
	Special Education- 17%		83%		(N=12)
	Special Education- 17%		83%		(N=12)
Eng	glish Language Learner - 18%		82%		(N=11)
	Gifted Education - 18%				
	Gifted Education - 18%		82%		(N=11)
Disability Acco	ommodations (504 Plan)-		100%		(N=11)
	] 0%	20% 4	0% 60%	80% 10	0%
	Yes	N			



What are the best ways for the school to	communicati	e with you abou	i your studer	it 5 education:	
Responses				Count	%
Mail				1	8%
Email				9	75%
Telephone				10	83%
Website				1	8%
Notices brought home by student				6	50%
In-person meetings				3	25%
Other (Please specify)				0	0%
Total Unique Responses				12	
Total Responses				30	
Mail - 8% Email -			7	5%	
Telephone -				83%	
Website - 8%					
Notices brought home by student-		50%			
In-person meetings -	25%				
Other (Please specify) - 0%					
L	1	1	1	1	1

**Note:** Multiple answers per participant possible. Percentages added may exceed 100 since a participant may select more than one answer for this question.

Responses			Count	%
Email			8	67%
District All-Call system (Skylert)			1	8%
District website			0	0%
Facebook			0	0%
Twitter			0	0%
Notice brought home by student			3	25%
From another parent			0	0%
From a District employee			0	0%
Local news media (TV, radio, newspaper, website	)		0	0%
Other (Please specify)			0	0%
Total Responses			12	
	1			N=12)
Email			67%	
District All-Call system (Skylert)				
District website	- 0%			
	1			
Facebook	1			
Twitter	- 0%			
Twitter Notice brought home by student	- <mark>0%</mark>	25%		
Twitter Notice brought home by student From another parent	- 0% - 0%	25%		
Twitter Notice brought home by student	- 0% - 0%	25%		
Twitter Notice brought home by student From another parent From a District employee Local news media (TV, radio, newspaper, website)	- 0% 0% - 0% - 0%	25%		
Twitter Notice brought home by student From another parent From a District employee	- 0% 0% - 0% - 0%	25%		